

CRYST RAMA



1958

95 Cantiague Rock Road, Westbury NY 11590

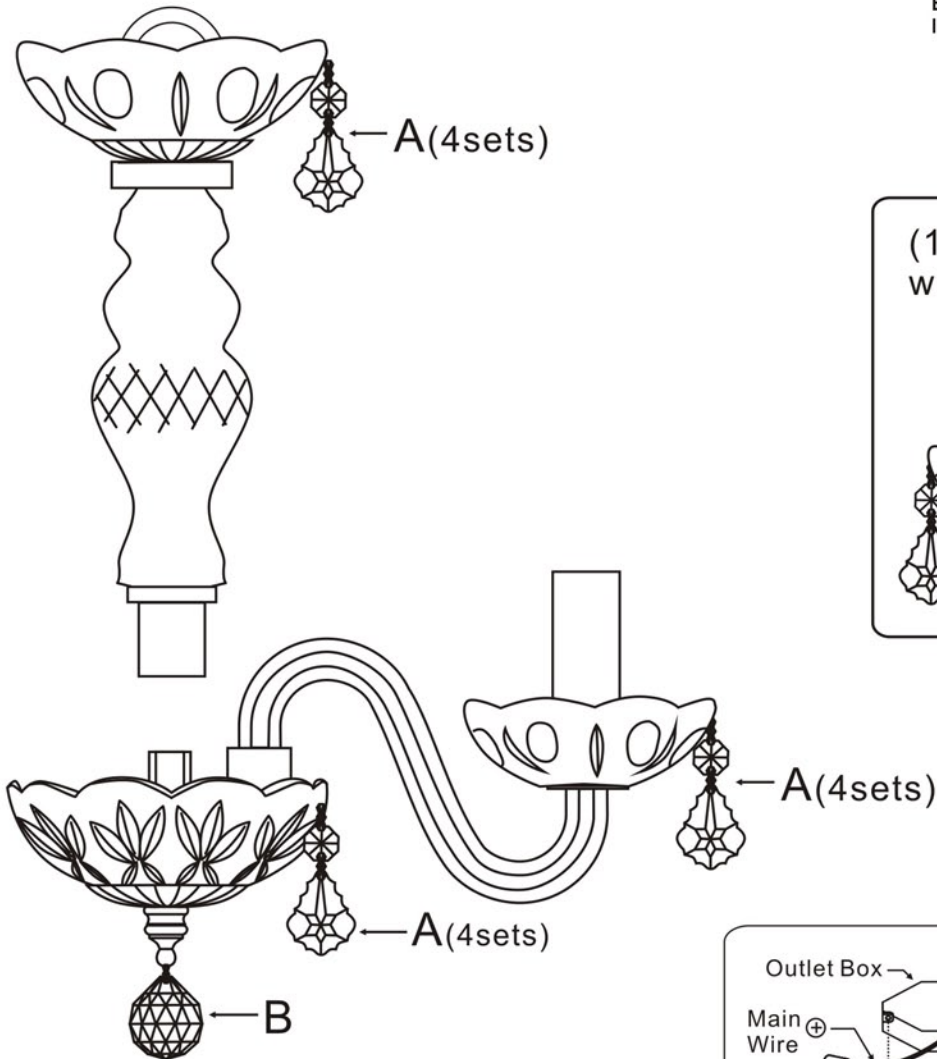
ph: 516.931.9090 fax: 516.931.1254

info@crystorama.com www.crystorama.com

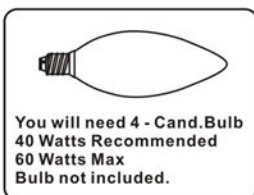
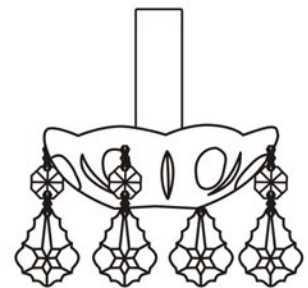
MODEL#: 1064 ASSEMBLY AND DRESSING INSTRUCTIONS




All electrical components must be installed by a licensed electrician in accordance with the National Electric Code and the appropriate local electrical codes.



(1) Bobeche
with (4) "A Trim"



A =  (14mm + 38mm) x 24 pcs

B =  (1x 30mm Ball) x 1 pc

